**INTERNATIONAL PACIFIC** 



Sime set in the

SEAR

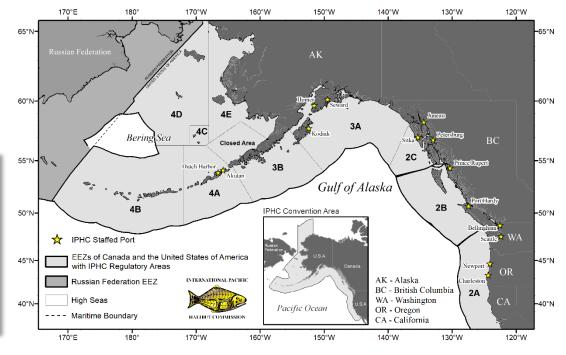
# Fisheries Data Overview (2022): Preliminary

Agenda Item 4.1 IPHC-2022-IM098-07 Rev\_1 (J. Jannot, H. Tran, T. Kong, K. Magrane, & K. S. Van Vleck)

# **Overview**

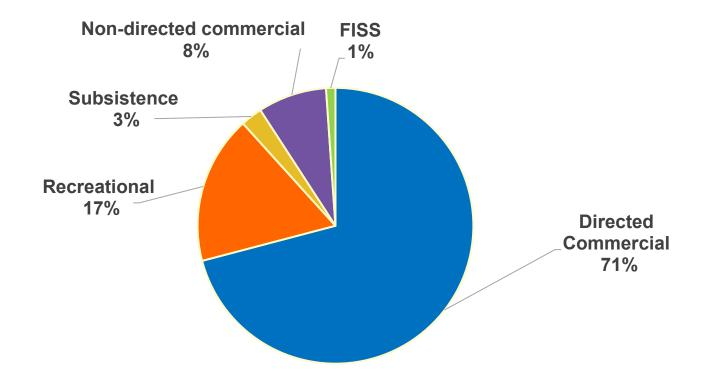
- Estimates for some sectors
- Net weight
- Full year projection

2022 TOTAL MORTALITY 17.8 tonnes 39.3 million pounds





## **Total Pacific Halibut Mortality**





## **Total Pacific Halibut Removals Relative to the TCEY**

	2022						
	Metric tonnes	pounds	%				
Directed commercial (landings and discard mortality)	12,170	26,829,856	92				
Recreational	2,986	6,582,453	91				
Subsistence	435	959,257	99				
Non-directed commercial discard mortality	1,385	3,054,000	81				
IPHC FISS	188	414,046					
Total	17,164	17,164 37,839,612					
Projections through 2022							

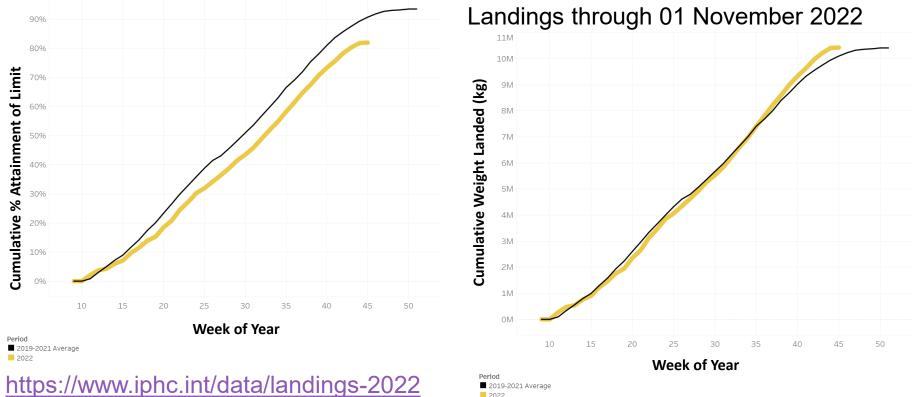




# **2022 Total Pacific Halibut Mortality**

Contracting Party	Mortality limits (net weight)		Mortality (net weight)		Percent %
	Tonnes (t)	, j	Tonnes (t)	Pounds (lb)	/0
Canada - IPHC Regulatory Area 2B	3,429	7,560,000	3,444	7,591,713	100
United States of America	15,268	33,660,000	13,721	30,249,899	90
IPHC Regulatory Area 2A	748	1,650,000	685	1,510,115	92
IPHC Regulatory Area 2C	2,681	5,910,000	2,819	6,215,271	105
IPHC Regulatory Area 3A	6,600	14,550,000	5,903	13,013,821	89
IPHC Regulatory Area 3B	1,769	3,900,000	1,608	3,544,369	91
IPHC Regulatory Area 4A	953	2,100,000	830	1,830,214	87
IPHC Regulatory Area 4B	658	1,450,000	324	714,300	49
IPHC Regulatory Area 4CDE and Closed Area	1,860	4,100,000	1,552	3,421,810	83
Subtotal (TCEY)	18,697	41,220,000	17,164	37,839,612	92
Non-directed commercial discard mortality (U26)	558	1,230,000	648	1,429,000	116
Total	19,255	42,450,000	17,812	39,268,612	93

## Cumulative % attainment and landed – All Areas



https://www.iphc.int/data/year-to-date-directed-commercial-landing-patterns-ak-and-bc



INTERNATIONAL PACIFIC HALIBUT COMMISSION IPHC

## 2022 Directed Commercial – Canada (BC)

6 March to 7 December

## **Quota Share Fishery**

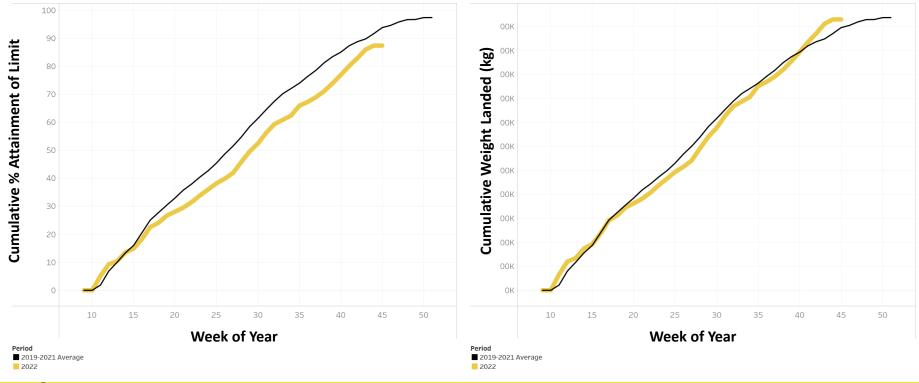
2532 tonnes landed (5.6 million pounds)2% under the fishery limit



#### **Projections through 2022**



### Cumulative % attainment and landed – Canada Landings through 01 November 2022





INTERNATIONAL PACIFIC HALIBUT COMMISSION IPHC

## 2022 Directed Commercial – U.S.A. (WA/OR/CA)

#### Treaty Indian directed commercial

- Fishery limit = 226 tonnes (0.5 million pounds)
- Openers by tribe
  - Unrestricted fisheries

6 March to 31 May

- 55 hours
- Restricted fishery

6 March to 31 May

- 122 hours
- 0.2 tonnes (500 pounds) per day & 5 fishing days (max)
- 3 June to 30 September
- 48 hours and 72 hours
- (100% of the fishery limit 226 tonnes, 0.5 million pounds)

#### **Directed commercial**

- Fishery limit = 115 tonnes (0.3 million pounds)
- Three 58-hr fishing periods (28-30 June, 12-14 July, 26-28 July)
- 4% under fishery limit (109 tonnes, 0.2 million pounds)



## 2022 Incidental Commercial – U.S.A. (WA/OR/CA)

#### salmon troll fishery

- Fishery limit = 20.2 tonnes (0.04 million pounds)
- Open 1 April to 31 October
- No in-season limit action
  - 1:2 plus 1, max 35
  - Extension on 1 July with same ratio and landing limit
- **39% under** fishery limit (12.3 tonnes, 0.03 million pounds)

#### sablefish fishery

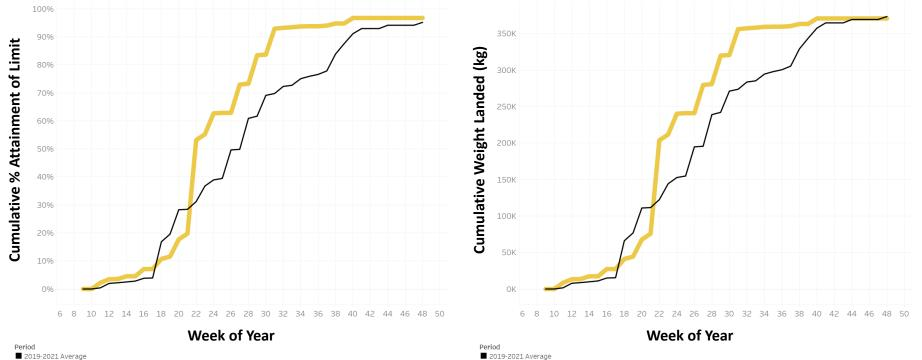
- Fishery limit = 23 tonnes (0.05 million pounds)
- Open 1 April to 31 October
- One in-season action
  - 225:1000 plus 2 ▶ 150:1000 plus 2 (9 May)
- **22% over** fishery limit (28 tonnes, 0.06 million pounds)



#### **Projections through 2022**



### Cumulative % attainment and landed – U.S.A. (WA/OR/CA) Landings through 01 November 2022



2019-2



INTERNATIONAL PACIFIC HALIBUT COMMISSION IPHC

2022

# 2022 Directed Commercial – U.S.A. (AK)

### 6 March to 7 December

# **Quota Share Fishery**

Fishery Limit = 9,757 tonnes (21.5 million pounds)

**10% under** the fishery limit

(8,737.5 tonnes, 19.3 million pounds)

**Projections through 2022** 

## **Annette Island Reserve Fishery**

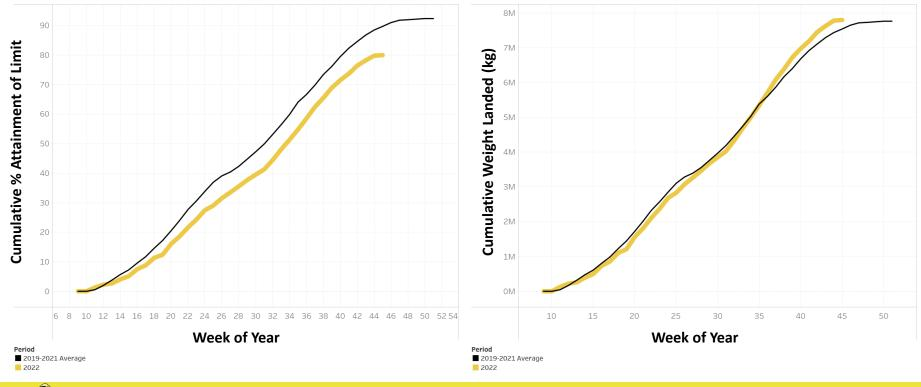
**IPHC REGULATORY AREA 2C** 

- no fishery limit
- 14 tonnes (0.03 million pounds) landed
- 11 two-day openings between 6 May and 2 October





### Cumulative % attainment and landed – U.S.A. (AK) Landings through 01 November 2022





INTERNATIONAL PACIFIC HALIBUT COMMISSION IPHC

## Recommendation

That the Commission **NOTE** paper IPHC-2022-IM098-07 Rev\_1 that provides an overview of the key fisheries data regarding Pacific halibut removals from fisheries catching Pacific halibut during 2022, including the status of landings compared to fishery limits implemented by the Contracting Parties of the Commission.







INTERNATIONAL PACIFIC HALIBUT COMMISSION

